# 3mm (T1) Package Discrete LED RED/GREEN, Bi-Color



#### 3SBCC-<mark>X</mark>

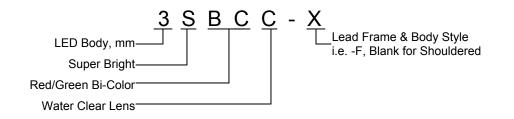
- Industry Standard 3mm (T1) Package
- RoHS Compliant
- 2-Lead Super Bright Bi-Color LED
- Water Clear Lens
- Available in Flange (F) and Shouldered (Blank) Lead Frame styles
- Ideal for Status Indication and Display

Bivar 3mm T1 Package Bi-Color LED is ideal for those applications where dual signals need to be displayed at the same location such as standby-on indication for server or computer peripherals. Bivar offers water clear LED lens for maximum light output and the 2-lead package simplifies the circuitry design where a reverse voltage is available. The Flanged LED is ideal for Panel Mount Clip & Ring assemblies and the Shouldered Lead frame LED has a built in strain relief feature which is ideal for Right Angle Holder assemblies that require lead bends. A long lead version is also available with a "-LL" suffix added to the part numbers.

, a a a a a a a a a a a a a a a a a a a	0

Part Number	Material	Emitted Color Peak. Wavelength λp(nm) TYP.		Lens Appearance	Viewing Angle		
3SBCC-F	GaAlAs/GaAs	RED	645nm				
33BCC-F	GaP/GaP	GREEN	568nm	Water Clear	200		
20000	GaAlAs/GaAs	RED	645nm	Water Clear	20°		
3SBCC	GaP/GaP	GREEN	568nm				

## **Part Number Designation**



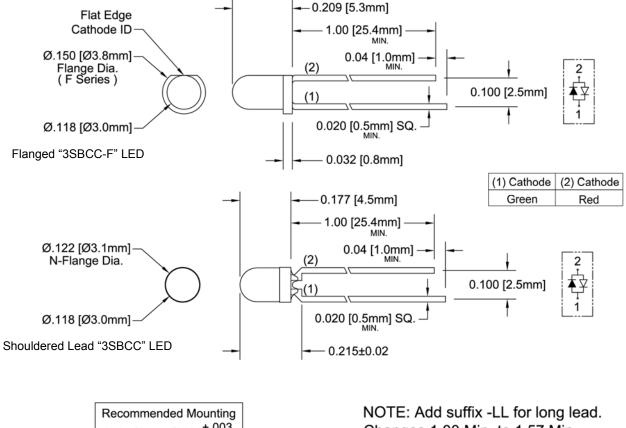


Bivar reserves the right to make changes at any time without notice.

## 3mm (T1) Package Discrete LED **RED/GREEN**, Bi-Color



#### **Outline Dimensions**



Hole Size =  $\emptyset.032^{+.003}_{-.002}$ 

Changes 1.00 Min. to 1.57 Min.

Outline Drawings Notes: 1. All dimensions are in inches [millimeters].

Standard tolerance: ±0.010° unless otherwise noted.
Tolerance of overall epoxy outline: ±0.020° unless otherwise noted.
Epoxy meniscus may extend to 0.060° max.



### Absolute Maximum Ratings

 $T_A = 25^{\circ}C$  unless otherwise noted

Power Dissipation	Red - 70 mW Green - 80 mW
Forward Current ( DC )	30 mA
Peak Forward Current <sup>1</sup>	150 mA
Operating Temperature Range	-40 ~ +85°C
Storage Temperature Range	-40 ~ +100°C
Lead Soldering Temperature ( 3 mm from the base of the epoxy bulb ) <sup>2</sup>	260°C

Notes: 1. 10% Duty Cycle, Pulse Width  $\leq$  0.1 msec. 2. Solder time less than 5 seconds at temperature extreme.

## **Electrical / Optical Characteristics**

 $T_A = 25^{\circ}C \& I_F = 20 \text{ mA}$  unless otherwise noted

Part Number	Emitted Color	Forward Voltage (V) <sup>1</sup>		Recommend Forward Current (mA)		Reverse Current (µA)	Dominant Wavelength (nm) <sup>2</sup>		Luminous Intensity Iv (mcd)			Viewing Angle 2 O <sup>1</sup> / <sub>2</sub> (deg)			
		MIN	TYP	MAX	MIN	TYP	MAX	MAX	MIN	TYP	MAX	MIN	TYP	MAX	TYP
	Red	/	1.7	2.4	/	20	/	/	/	/	/	/	100	/	20
3SBCC-F	Green	/	2.1	2.8					/	/	/	/	60	/	
3SBCC	Red	/	1.7	2.4	/	20	/	/	/	/	/	/	100	/	20
	Green	/	2.1	2.8					/	/	/	/	60	/	

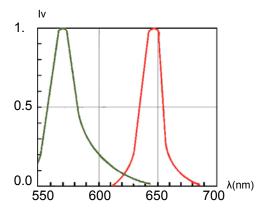
Notes: 1. Tolerance of forward voltage : ±0.05V. 2. Tolerance of dominant wavelength : ±1.0nm.

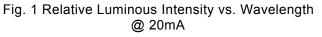
livar reserves the right to make changes at any time without notice.



# **Typical Electrical / Optical Characteristics**

 $T_A = 25^{\circ}C$  unless otherwise noted





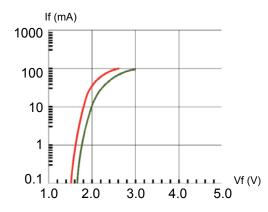


Fig. 3 Forward Current vs. Forward Voltage

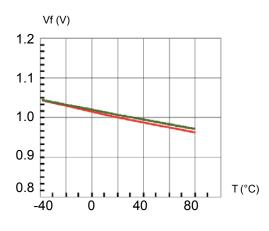


Fig. 5 Forward Voltage vs. Temperature

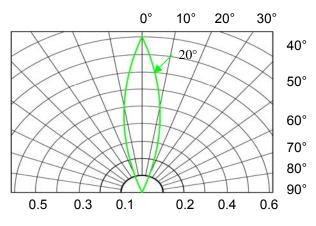


Fig. 2 Directivity Radiation Diagram

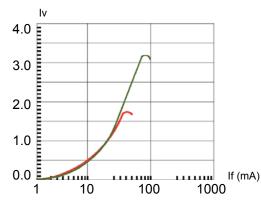
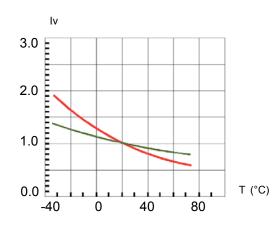


Fig. 4 Relative Luminous Intensity vs. Forward Current Normalize @ 20 mA



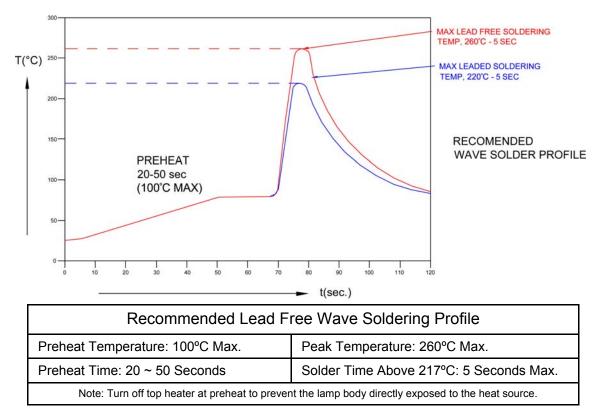


Bivar reserves the right to make changes at any time without notice.

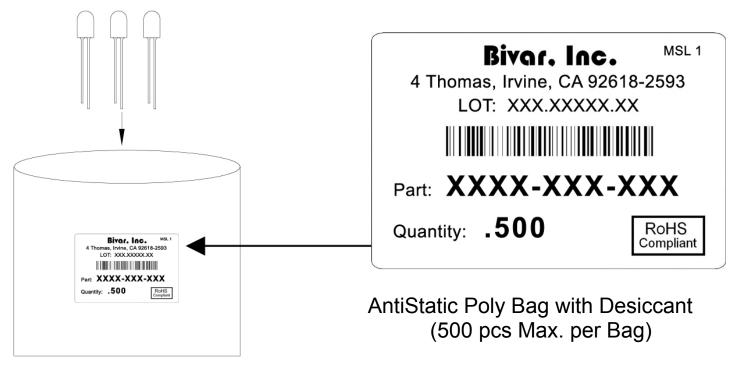
# 3mm (T1) Package Discrete LED RED/GREEN, Bi-Color



#### **Recommended Soldering Conditions**



#### Packaging and Labeling Plan



Bivar reserves the right to make changes at any time without notice.